Public Health Entomology Research & Education Center



# EntGuide

...A publication of Florida A & M University

EG#1

# The Yellow-Biting Flies of Florida

James E. Cilek, Ph.D.

John A. Mulrennan, Sr. Public Health Entomology Research & Education Center
Florida A&M University

# ADULT IDENTIFICATION AND SEASONAL ABUNDANCE

In Florida, the name "yellow fly" is commonly used to describe a group of about a dozen different yellow-bodied biting flies in the family known as Tabanidae. However, Florida tabanid experts recognize only one species, Diachlorus ferrugatus, as the "true" yellow fly. Generally, "yellow flies" possess a black-striped, yellow-colored abdomen with wings having a tan-colored patch along the front to the tip (Fig. 1 & 2). In many species, this patch may also extend downward across the middle producing a picture-wing appearance (Fig. 2 - top). The abdomen of D. ferrugatus is also yellow; however, it is black-haired along the sides with a broad, yellow stripe down the middle.

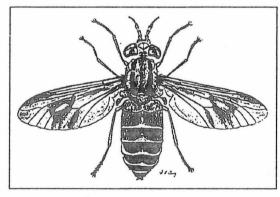


Figure. 1 Illustration of a typical "yellow fly".

"Yellow flies" readily attack man and are usually present in Florida from March

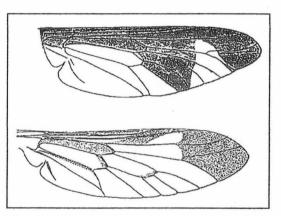


Figure 2. "Yellow-fly" wings: general wing pattern for most species (top); the "true" yellow fly, <u>D. ferrugatus</u> (bottom).

through November although peak numbers generally occur for most species from May through June. A much smaller second population peak for some species occurs from August through September.

#### BIOLOGY

All tabanids go through an egg, larva, pupa and adult stage. Female flies typically lay their eggs in masses containing 50 to several hundred eggs. The eggs are very small (about 1/16" long) and creamy white when first deposited, but turn dark after several hours. These egg masses sometimes resemble tar specks. Most species deposit their eggs around ponds, streams, swamps, etc. on overhanging

vegetation such as grasses or cattails. After 5-12 days the eggs hatch and the young larvae drop into the water or mud where they feed on organic debris or prey on other small aquatic organisms. Larvae have been collected from salt marshes, swamps, bogs and along the margins of heavily wooded ponds, lakes and streams. The larvae are creamy white in color with pale to brown markings. By comparison, these larvae appear similar to house fly maggots. The winter

is gen-erally passed in the larval stage. The mature larva will grow to a size of about 1/2", after which it will migrate to drier soil and develop into a pupa.

The pupa is a nonfeeding, resting stage that develops into the adult fly. Generally, the life cycle from egg to adult is about one year. However, specific developmental times vary with species and environmental conditions. Adult females are ready to seek a blood meal within hours after emergence. Males do not feed on blood and are thought to be nectar feeders.

#### ADULT BEHAVIOR

"Yellow flies" tend to congregate where it is shaded and fairly humid especially around the edges of forests, along rivers and creeks. They tend to avoid large open sunny areas. They can be most bothersome when they are at peak numbers during May through June. Generally, some species of "yellow flies" are abundant in the early morning while others, including the "true" yellow fly, are more numerous in late afternoon. Depending upon conditions (such as heavy tree canopy density, cloudy days, or when an animal is moving through the area) flies may be encountered throughout the day.

Unlike other so-called "yellow flies", the "true" yellow fly, <u>D</u>. <u>ferrugatus</u>, will readily enter buildings and bite man. Although any exposed part of a person's body may be attacked, many "yellow fly" species prefer to attack man about the head, neck and shoulder regions, while the <u>D</u>. <u>ferrugatus</u> prefers the lower extremities, i.e. arms, legs and lower trunk of the body. Many "yellow flies" including the "true" yellow fly can be persistent in obtaining a blood meal once they have found a host. In

addition to humans, they may feed on wild and domestic animals, reptiles and amphibians.

#### CONTROL

#### Chemical:

Insecticidal control of "yellow flies" at their developmental sites is not recommended

Always follow label directions whenever using insecticides, repellents or medications. Consult your physician should you have any concerns about potential health effects.

because the immature stages occur in wetlands that may harbor sensitive beneficial aquatic animals. To reduce adult flies resting on

vegetation around the home, insecticides may be applied as a residual surface spray to the lower limbs of shade trees, shrubs and other Products containing permethrin vegetation. (Permanone®), carbaryl (Sevin®) or malathion (Cythion®) have proven effective. products can be purchased from local farm and garden stores. Outdoor aerosol sprays may also offer temporary relief; however, repeated applications are often required. Pressurized cans of permethrin-containing products are recommended. pyrethrin, Resmethrin, malathion, or naled (Dibrom®) as applied via motorized hand-held, truck-mounted or aerial Ultra-Low-Volume (ULV) equipment may also be used. Insecticidal control is often short-lived because of the continual influx of flies from neighboring untreated areas. Some species of tabanids can travel 1-2 miles or more from their developmental sites. Transactions . n.

#### Nonchemical:

Trapping methods that homeowners can use for reducing localized adult biting fly populations are available. One such method uses 20" diameter beach balls painted glossy black and treated with a synthetic pyrethroid insecticide (such as Permanone®) or sticky tack trap substances [available under the product names, Tanglefoot Pest Barrier® from Bozeman BioTech, Bozeman, MT (800) 289-6656 or Sticky Stuff® from Olson Products, Inc., Medina, OH (216)-723-3210]. Treated balls are suspended from a metal rod, wooden rack or tree limb about 4 feet above ground so that they can

move with the wind. The movement of a black object of this size has been reported to be highly attractive to many tabanids but not all species. Therefore, species recognition is important.

Vegetation management can also be employed. Removing underbrush around one's home eliminates fly resting sites and increases light levels making the area less attractive to flies.

#### Personal Protection:

Persons particularly sensitive to "yellow-fly" bites should consider the following fly avoidance recommendations.

- Major outdoor events should be planned to avoid the "yellow fly" season (especially May and June).
- Plan outings to avoid primary fly activity periods during the early morning and late afternoon/early evening hours.
- Avoid occupying shaded areas along forest canopies where flies occur in abundance during the day.

If you must work in areas where "yellow flies" occur in large numbers, it may be advisable to **wear physical barriers** such as a head net (obtained from Bug Out Outdoor Wear, P.O. Box 13451, Wauwatosa, WI 53213) and/or long sleeve shirts and long pants as a means of protection.

Commercial DEET (diethyl metatoluamide) containing repellents, sold at most hardware and grocery stores under trade names such as Backwoods Cutter®, Off®, Ultrathon®, Skintastic® may deter biting flies. Although repellents are helpful, they may sometimes appear to have limited usefulness especially when several flies are attacking at the same Permethrin-containing time. labelled for application only to clothing may be effective in repelling and killing "yellow flies". Coulston's Duranon Tick Repellent® Permanone® Tick Repellent are examples of These containerized aerosol such products. sprays can be found at specialty outdoor supply shops.

### First Aid for Fly Bites

"Yellow-fly" bites are painful and may produce severe allergic reactions in some individuals. To lessen the itching associated with bites, a topical anesthetic such as benzocaine or lidocaine may be applied to the area. An antihistamine (for example, Benedryl® or Caladryl®) or hydrocortisone (such as Calecort® or Cortaid®) can also be used to reduce the inflammation. These materials are available over-the-counter, without a prescription, at most grocery and discount stores.

## References for More Information

- Anderson, John F. 1985. The control of horse flies and deer flies (Diptera: Tabanidae). Myia 3:547-598.
- Fairchild, G.B. and H.V. Weems 1973. <u>Diachlorus ferrugatus</u> (Fabricius), a fierce biting fly (Diptera: Tabanidae). Florida Dept. Agric. Consum. Serv. Ent. Circ. 139. 2 pp.
   Jones, C.M. and D. W. Anthony. 1964. The Tabanidae (Diptera) of Florida. USDA ARS Tech. Bull.
- Jones, C.M. and D. W. Anthony. 1964. The Tabanidae (Diptera) of Florida. USDA ARS Tech. Bull 1295. 85 pp.

Entlyinde publications are a series of informational leaflets on the biology and recommended control of Florida's medically important arthropods and related topics. They are produced as a service to governmental agencies and the public. Mention of a proprietary product does not constitute an endorsement nor recommendation by Florida A&M University. Trade names are used only to simplify information for the reader. Entlyide publications can be reproduced and distributed without permission. Copies can be obtained from the Center's home page at: http://pherec.org, by calling (850) 872-4184 or by mailing or faxing a letter of request indicating the publication number or tible to: John A. Mulrennan, Sr., Public Health Entomology Research & Education Center, Frorida A&M University, 4000 Frankford Avenue, Panama City, Florida 32405-1932, Fax. (850) 872-4755. An Excellent publications have been reviewed by Florida A&M entomologists prior to publication. The concept and layout for Entlyide was developed by Dr. John P. Smith.

# "YELLOW FLY" TRAP

James E. Cilek, Ph.D.
John A. Mulrennan, Sr. Research Laboratory
Florida A & M University

The Yellow Fly Trap consists of a shiny black beachball covered with adhesive that is suspended from a scaffold or tree limb at eye level. Yellow flies are attracted to this trap because it mimics a moving shadow of an animal or human on which these flies will feed upon. Once the fly touches the adhesive on the ball, it is stuck permanently. If you have any questions or comments about the trap call 872-4184.

# WHAT YOU WILL NEED FOR 1 TRAP:

Beachball 20" diameter
1 can Krylon<sup>R</sup> black spray paint (enough for about 3 balls)
String (twine)
Sticky Adhesive (see attached sheet of vendors)
1/2" or 1" PVC pipe (Schedule 40) 10' long
PVC right angle elbow for 1/2"or 1" PVC pipe
2-Eye bolts plus nuts
Wooden stake (16")

## **PUTTING IT TOGETHER:**

- 1) Cut PVC pipe into an eight foot and a two foot length.
- 2) Drill one hole about two inches from end in both lengths to accommodate string. Put eyebolt through each end where hole is and secure with nut.
- 3) Fit right angle elbow fitting into two foot length (can be glued if loose fit).
- 4) Take a metal pipe that is a little bigger in diameter than the 1/2" PVC and drive it about 1 1/2 to 2 feet into ground. Use this to hold the 8 foot PVC pole.
- 5) Put string through the hole in the 8 foot pole, and make it long enough to stake the pole down. Place the 8 foot pole in the ground and attach the 2 foot arm to it.
- 6) Inflate the beach ball. Attach a 30" string to the ball. Put string around constriction where air is put in and tie tight.
- 7) Spray paint beach ball with glossy black (Krylon<sup>R</sup>) paint. Ball should be shiny after paint has dried.
- 8) With a paint brush, apply adhesive to ball at a depth of 1/8 inch. Thoroughly coat the ball except the very top. Do not put too much adhesive on ball as it may drip when in direct sun. Clean up brushes with mineral spirits.
- 9) Hang the beach ball from the eye hook of the two foot arm extension.

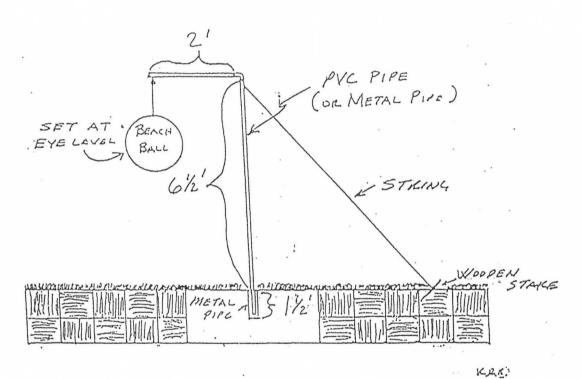
10) Stake the 8 foot pole so that it stands upright. (see Figure 1 below).

Note: Treated beachballs can also be hung from tree branches or other overhead objects so that it can freely swing in light wind.

Place ball(s) in an area where yellow flies are most bothersome. Several balls placed at 10 or 25 foot intervals along a perimeter may afford some degree of control when they are troublesome in a large area.

For further information on yellow fly biology and control, request: "The Yellow-Biting Flies of Florida" (EntGuide #1).

FIGURE 1



# **VENDORS FOR ADHESIVES**

# **Okaloosa County**

ACE Hardware 234 NE Racetrack Road Fort Walton Beach, Fl 850-862-3169

ACE Hardware 235 Main Street Destin, Fl 850-837-6915

Walker's ACE Hardware 4550 A Hwy 20 East 850-897-7711

Crestview Plumbing & Hardware 297 N. Main Street Crestview, Fl 850-682-2275

OR CALL YOUR HARDWARE STORE AND ASK FOR TANGLEFOOT TANGLE TR $\mbox{\sc AP}$  INSECT TRAP COATING

# Vendors for adhesives: \*\*\*\*CHECK FOR CURRENT PRICING\*\*\*\*

# Sticky Stuff

Olson Products, Inc. P. O. Box 1043

Medina, OH 44258

Tel: (330) 723-3210

Sold in 1 gallon buckets (\$39.95) or 5 gallon pails (\$169.95)

# Tangle-Trap Insect Trap Coating

The Tanglefoot Company 314 Straight Avenue, SW Grand Rapids, MI 49504

Tel: (616) 459-4139

Cat. #	Product Description	Price ea.	
95008	Brush cap (8 oz)	\$ 5.29	(covers one beach ball)
95113	Can 1 qt	14.29	(covers about 4-5 beach balls)
95114	Can 1 gal	43.69	(covers about 40 beach balls)

The yellow fly trap can now be obtained in kit form that includes the ball and adhesive. It can be ordered from:

Clarke Mosquito Control Products, Inc.

Tel: 1-800-443-2034 or 1-407-944-0520

Ask for Linda Kutik

Prod #3400-Yellow Fly Trap

Cost: \$12.00 each plus tax & shipping

Tanglefoot adhesive can now be obtained locally:

# Bay County.

Home Helpers/Ace Hardware (located 1 mile west of Hwy 79) 17760 Back Beach Road

Panama City Beach, FL

Tel: 234-0314

# **Walton County**

South Bay Ace Hardware & Lumber Company

East Hwy 98

Santa Rosa Beach, FL

850-267-2507

(located on right side of road on Hwy, 98 in strip mall area after flashing light at Hwy 331, as you go towards Ft. Walton Beach)